

www.vishay.com

Vishay Sfernice

# Precision Linear Transducers, Conductive Plastic, up to 300 mm



The 50 L is a compact, accurate and adaptable motion transducer for both industrial and military markets.

QUICK REFERENCE DATA					
Sensor type LINEAR, conductive plastic					
Output type	Wires				
Market appliance Professional					
Dimensions	L x 12.7 mm dia. (with L = TET + 41 mm)				

#### **FEATURES**

- Measurement range 25 mm to 300 mm
- High accuracy ± 1 % down to ± 0.025 %
- RoHS

- · Essentially infinite resolution
- Long life
- · Sealed on request
- Material categorization: For definitions of compliance please see <a href="https://www.vishay.com/doc?99912"><u>www.vishay.com/doc?99912</u></a>

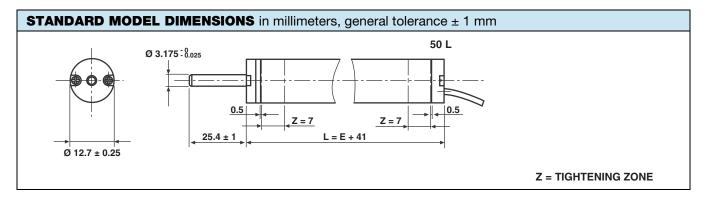
ELECTRICAL SPECIFICATIONS				
Theoretical electrical travel (TET = E) in increments of 25 mm	25 mm 300 mm			
Independent linearity (over TET) on request	$\leq \pm 1$ % - $\leq \pm 0.1$ % $\leq \pm 0.05$ % for E $\geq 100$ mm $\leq \pm 0.025$ % for E $\geq 200$ mm			
Actual electrical travel (AET)	AET = E + 1 mm ± 0.5 mm			
Ohmic values (R <sub>T</sub> )	400 Ω/cm to 2 kΩ/cm			
Resistance tolerance at 20 °C	± 20 %			
Repeatability	≤ 0.01 %			
Maximum power rating	0.05 W/cm at 70 °C, 0 W at 125 °C			
Wiper current	Recommended: a few µA - 1 mA max. (continuous)			
Load resistance	Minimum 10 <sup>3</sup> x R <sub>T</sub>			
Number of tracks	1; on request 2			
Insulation resistance	≥ 1000 MΩ, 500 V <sub>DC</sub>			
Dielectric strength	≥ 500 V <sub>RMS</sub> , 50 Hz			

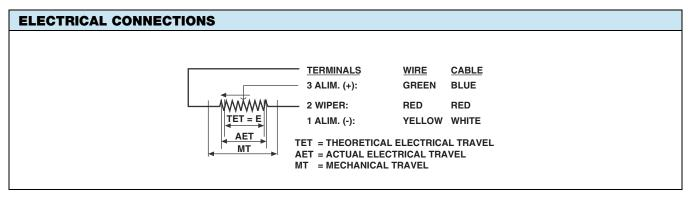
MECHANICAL SPECIFICATIONS							
Mechanical travel	TET + 2 mm min.						
Housing	Anodized	Anodized aluminum					
Operating force on request	0.35 N typical 2.50 N typical (standard model) (sealed model)						
Shaft (free rotation)	Stainles	Stainless steel					
Termination on request	3 wires PTFE AWG-30, L = 300 mm cable or connector						
Wiper	Precious metal multifinger						
Sealing	IP65 on request						

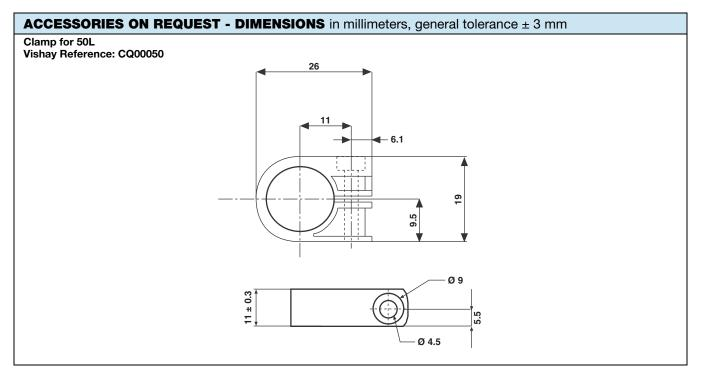
PERFORMANCE						
Operating life	25 million cycles typical/1 Hz/T° = 20 °C ± 5 °C/80 % TET					
Temperature range	- 55 °C to + 125 °C					
Sine vibration on 3 axes	1.5 mm peak to peak or 15 g - 10 Hz - 2000 Hz					
Mechanical shocks on 3 axes	50 g -11 ms - half sine					

www.vishay.com

Vishay Sfernice



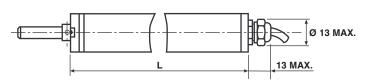




www.vishay.com Vishay Sfernice

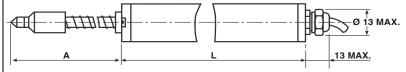
#### **OPTIONS - DIMENSIONS** in millimeters

OPTION 1: SEALED (IP65): W03242



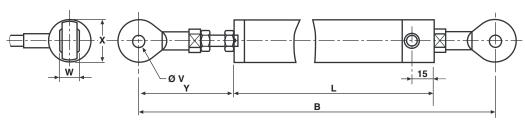
MODEL	CODE	L
50 L	W03242	TET + 70.5

#### OPTION 2: SPRING LOADED SHAFT; OUTPUT BY SHIELDED CABLE: W01743



MODEL	CODE	Α	L
50 L1	W01743	70	
50 L2	W01743	116	TET + 97.8
50 L3	W01743	162	161 + 97.0
50 L4	W01743	208	

#### **OPTION 3: DOUBLE BALL JOINT: W01565**



MODEL CODE		В	L	øν	W	Х	Υ	TET
50 L W01565	L1 to L3	TET + 108.5	TET + 57.5	3	6	12	30 ± 2	25 to 75
	L4 to L6	TET + 133.5	TET + 82.5	3	6	12	30 ± 2	100 to 150

ORDERI	ORDERING INFORMATION/DESCRIPTION									
REC	50	L	3	D	103	W	e1			
SERIES	MODEL	NUMBER OF TRACKS	THEORETICAL ELECTRICAL TRAVEL	LINEARITY	OHMIC VALUE	MODIFICATIONS	LEAD FINISH			
		L = 1 track LL = 2 tracks	Times 25 mm	A: ± 1 % D: ± 0.1 % E: ± 0.05 % F: ± 0.025 %	First 2 digits are significant numbers 3 <sup>rd</sup> digit indicates number of zeros	Special feature code number	Sn Ag Cu			

SAP PART NUMBERING GUIDELINES							
RE 50 L 3 D 103 W							
SERIES	MODEL	TET	LINEARITY	OHMIC VALUE	SPECIAL FEATURES		



## **Legal Disclaimer Notice**

Vishay

### **Disclaimer**

ALL PRODUCT, PRODUCT SPECIFICATIONS AND DATA ARE SUBJECT TO CHANGE WITHOUT NOTICE TO IMPROVE RELIABILITY, FUNCTION OR DESIGN OR OTHERWISE.

Vishay Intertechnology, Inc., its affiliates, agents, and employees, and all persons acting on its or their behalf (collectively, "Vishay"), disclaim any and all liability for any errors, inaccuracies or incompleteness contained in any datasheet or in any other disclosure relating to any product.

Vishay makes no warranty, representation or guarantee regarding the suitability of the products for any particular purpose or the continuing production of any product. To the maximum extent permitted by applicable law, Vishay disclaims (i) any and all liability arising out of the application or use of any product, (ii) any and all liability, including without limitation special, consequential or incidental damages, and (iii) any and all implied warranties, including warranties of fitness for particular purpose, non-infringement and merchantability.

Statements regarding the suitability of products for certain types of applications are based on Vishay's knowledge of typical requirements that are often placed on Vishay products in generic applications. Such statements are not binding statements about the suitability of products for a particular application. It is the customer's responsibility to validate that a particular product with the properties described in the product specification is suitable for use in a particular application. Parameters provided in datasheets and / or specifications may vary in different applications and performance may vary over time. All operating parameters, including typical parameters, must be validated for each customer application by the customer's technical experts. Product specifications do not expand or otherwise modify Vishay's terms and conditions of purchase, including but not limited to the warranty expressed therein.

Except as expressly indicated in writing, Vishay products are not designed for use in medical, life-saving, or life-sustaining applications or for any other application in which the failure of the Vishay product could result in personal injury or death. Customers using or selling Vishay products not expressly indicated for use in such applications do so at their own risk. Please contact authorized Vishay personnel to obtain written terms and conditions regarding products designed for such applications.

No license, express or implied, by estoppel or otherwise, to any intellectual property rights is granted by this document or by any conduct of Vishay. Product names and markings noted herein may be trademarks of their respective owners.

# **Mouser Electronics**

**Authorized Distributor** 

Click to View Pricing, Inventory, Delivery & Lifecycle Information:

## Vishay:

RE50L3D202W3628 RE50L3D502