Rugged Incremental 50-mm-dia. Rotary Encoder

E6C3-C

CE

Rugged Rotary Encoder

- Incremental model
- External diameter of 50 mm.
- Resolution of up to 3,600 ppr.
- IP65 (improved oil-proof construction with sealed bearings)
- Superior shaft loading performance (radial: 80 N, thrust: 50 N)



Be sure to read *Safety Precautions* on page 4.

Ordering Information

Encoders [Refer to Dimensions on page 4.]

Power supply voltage	Output configuration	Resolution (pulses/rotation)			Connection method	Model
12 to 24 VDC	Complementary output	100,	200,			E6C3-CWZ5GH (resolution) 1M Example: E6C3-CWZ5GH 100P/R 1M
		300,	360,	500		
		600,	720,	800		
		1,000,	1,024,	1,200	Pre-wired (1 m) E6C3	
		1,500,	1,800,	2,000		
		2,048,	2,500,	3,600		
5 to 12 VDC	Voltage output	100,	200			E6C3-CWZ3EH (resolution) 1M Example: E6C3-CWZ3EH 100P/R 1M
		300,	360,	500		
		600,	720,	800		
		1,000,	1,024,	1,200		
		1,500,	1,800,	2,000		
		2,048,	2,500,	3,600		
5 to 12 VDC	Line-driver output	100,	200,			
		300,	360,	500		
		600,	720,	800		E6C3-CWZ3XH (resolution) 1M Example: E6C3-CWZ3XH 100P/R 1M
		1,000,	1,024,	1,200		
		1,500,	1,800,	2,000		
		2,048,	2,500,	3,600	1	

Note: Models with 2-m cable are also available. When ordering, specify the cable length at the end of the model number (example: E6C3-CWZ5GH 300P/R 2M).

Accessories (Order Separately) [Refer to Dimensions on Rotary Encoder Accessories.]

Name	Model	Remarks	
Couplings	E69-C08B		
Coupings	E69-C68B Different end diameter (6 to 8 mm)		
Flanges	E69-FCA03		
T langes	E69-FCA04	E69-2 Servo Mounting Bracket provided.	
Servo Mounting Bracket E69-2		Provided with E69-FCA04 Flange.	

Refer to Accessories for details.

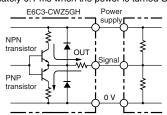
E6C3-0

Ratings and Specifications

Item	Model	E6C3-CWZ5GH	E6C3-CWZ3EH	E6C3-CWZ3XH				
Power supply voltage		12 VDC -10% to 24 VDC +15%, ripple (p-p): 5% max.	5 VDC -5% to 12 VDC +10%, ripple (p-p): 5% max.					
Current consum	ption*1	100 mA max.						
Resolution (puls	ses/rotation)	1 100, 200, 300, 360, 500, 600, 720, 800, 1,000, 1,024, 1,200, 1,500, 1,800, 2,000, 2,048, 2,500, 3,600						
Output phases		Phases A, B, and Z*5	Phases A, \overline{A} , B, \overline{B} , Z, and \overline{Z}					
Output configuration		Complementary outputs*2	Voltage output (NPN output)	Line driver output*3				
Output capacity		Output voltage: VH = Vcc -3 V min. (IO = 30 mA) VL = 2 V max. (IO = -30 mA) Output current: ±30 mA	Output resistance: $2 \text{ k}\Omega$ Output current: 35 mA max. Residual voltage: 0.7 V max.	AM26LS31 equivalent Output current: High level: IO = -10 mA Low level: IS = 10 mA Output voltage: VO = 2.5 V min. VS = 0.5 V max.				
Maximum respo frequency*4	nse	125 kHz (65 kHz when using phase Z rese	Iz (65 kHz when using phase Z reset)					
Phase differenc outputs	e between	$90^{\circ}{\pm}45^{\circ}$ between A and B (1/4 T ${\pm}$ 1/8 T)						
Rise and fall times of output		1 μs max. (Cable length: 2 m, Output current: 30 mA)	1 μs max. (Cable length: 2 m, Output current: 35 mA)	1 μs max. (Cable length: 2 m, IO: –10 mA, IS: 10 mA)				
Starting torque		10 mN·m max. at room temperature, 30 mN·m max. at low temperature						
Moment of inertia		2.0×10^{-6} kg·m ² max.; 1.9×10^{-6} kg·m ² max. at 500 P/R max.						
Shaft loading	Radial	80 N						
Shart loading	Thrust	50 N						
Maximum permi	ssible speed	5,000 r/min						
Protection circuits		Power supply reverse polarity protection, Output load short-circuit protection						
Ambient temper	ature range	Operating: -10 to 70°C (with no icing), Sto	S (S)					
Ambient humidi	nbient humidity range Operating/Storage: 35% to 85% (with no condensation)							
Insulation resist	ulation resistance 20 MΩ min. (at 500 VDC) between current-carrying parts and case							
Dielectric streng		500 VAC, 50/60 Hz for 1 min between current-carrying parts and case						
Vibration resista	ance	Destruction: 10 to 500 Hz, 150 m/s ² or 2-mm double amplitude for 11 min 3 times each in X, Y, and Z directions						
Shock resistance	-	Destruction: 1,000 m/s ² 3 times each in X, Y, and Z directions						
Degree of prote		IEC 60529 IP65, in-house standards: oilproof						
Connection met	hod	Pre-wired Models (Standard cable length: 1 m)						
Material		Case: Aluminum, Main unit: Aluminum, Shaft: SUS303						
Weight (packed	state)	Approx. 300 g						
Accessories	Instruction manual Note: Coupling, mounting bracket and hex-head spanner are sold separately.							

*1. An inrush current of approximately 9 A will flow for approximately 0.1 ms when the power is turned ON.

*2. Complementary Output The complementary output has two output transistors (NPN and PNP) as shown below. These two output transistors alternately turn ON and OFF depending on the high or low output signal. When using them, pull up to the positive power supply voltage level or pull down to 0 V. The complementary output allows flow-in or flow-out of the output current and thus the rising and falling speeds of signals are fast. This allows a long cable distance. They can be connected to open-collector

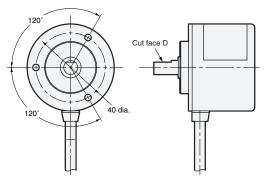


input devices (NPN, PNP). *3. The line driver output is a data transmission circuit compatible with RS-422A and long-distance transmission is possible with a twisted-pair cable. (AM26LS31 equivalent)

*4. The maximum electrical response speed is determined by the resolution and maximum response frequency as follows: Maximum electrical response speed (rpm) = $\frac{\text{Maximum response frequency}}{\text{Resolution}} \times 60$ Resolution

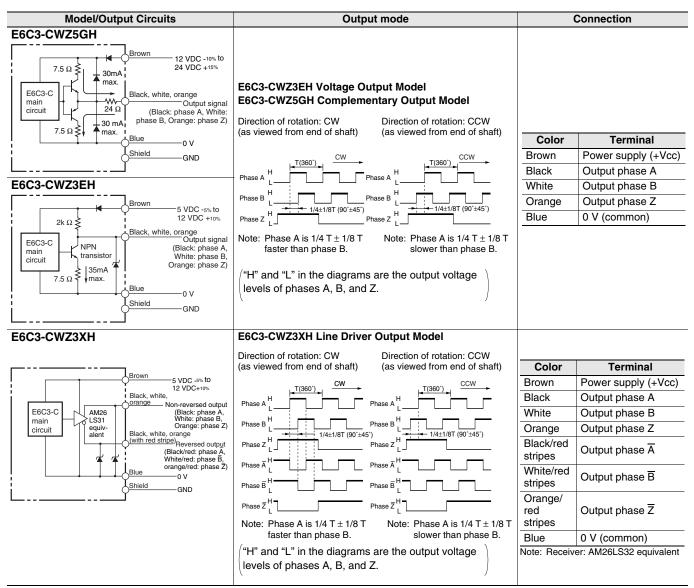
This means that the Rotary Encoder will not operate electrically if its speed exceeds the maximum electrical response speed.

*5. The phase Z signal is output when cut face D on the shaft and the cable connection direction are as shown in the following diagram (output position range: ±15°).



E6C3-C

I/O Circuit Diagrams



Note: 1. The shielded cable outer core (shield) is not connected to the inner area or to the case.

2. The phase A, phase B, and phase Z circuits are all identical.

3. Normally, connect GND to 0 V or to an external ground.

Safety Precautions

Refer to Warranty and Limitations of Liability.

<u> WARNING</u>

This product is not designed or rated for ensuring safety of persons either directly or indirectly. Do not use it for such purposes.

Precautions for Correct Use

Do not use the Encoder under ambient conditions that exceed the ratings.

Wiring

Connections

Cable Extension Characteristics

- When the cable length is extended, the output waveform startup time is lengthened and it affects the phase difference characteristics of phases A and B. Conditions will change according to frequency, noise, and other factors. As a guideline, use a cable length of 10 m* or less. If the cable must be more than 10 m, use a Model with a Line-driver Output or Complementary Output.
- (max. length for line-driver output: 100 m,
- max. length for complementary output: 30 m)
- * Recommended Cable Conductor cross section: 0.2 mm²

Spiral shield

Conductor resistance: 92 Ω /km max. (20°C) Insulation resistance: 5 Ω /km min. (20°C)

- The output waveform startup time changes not only according to the length of the cable, but also according to the load resistance and the cable type.
- Extending the cable length not only changes the startup time, but also increases the output residual voltage.

Connection

Spurious pulses may be generated when power is turned ON and OFF. Wait at least 0.1 s after turning ON the power to the Encoder before using the connected device, and stop using the connected device at least 0.1 s before turning OFF the power to the Encoder. Also, turn ON the power to the load only after turning ON the power to the Encoder.

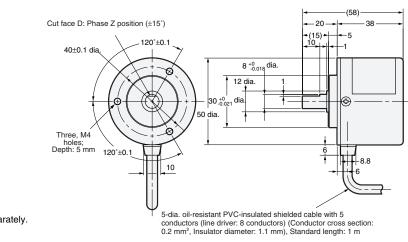
(Unit: mm)

Dimensions

Tolerance class IT16 applies to dimensions in this datasheet unless otherwise specified.

Encoder

E6C3-CWZ



The E69-C08B Coupling is sold separately.

Accessories (Order Separately)

Couplings E69-C08B E69-C68B Flanges E69-FCA03 E69-FCA04

Servo Mounting Bracket

E69-2 Refer to *Accessories* for details.

Terms and Conditions of Sale

- 1. Offer; Acceptance. These terms and conditions (these "Terms") are deemed part of all quotes, agreements, purchase orders, acknowledgments, price lists, catalogs, manuals, brochures and other documents, whether electronic or in catalogs, manuals, brochures and other documents, whether electronic or in writing, relating to the sale of products or services (collectively, the "Products") by Omron Electronics LLC and its subsidiary companies ("Omron"). Omron objects to any terms or conditions proposed in Buyer's purchase order or other documents which are inconsistent with, or in addition to, these Terms. Prices: Payment Terms, All prices stated are current, subject to change without notice by Omron. Omron reserves the right to increase or decrease prices on any unshipped portions of outstanding orders. Payments for Products are due net 30 days unless otherwise stated in the invoice. Discounts, Cash discounts, if any, will apply only on the net amount of invoices sent to Buyer after deducting transportation charges, taxes and duties, and will be allowed only if (i) the invoice is paid according to Omron's payment terms and (ii) Buyer has no past due amounts.
- 2
- 3.
- and (ii) Buyer has no past due amounts. Interest. Omron, at its option, may charge Buyer 1-1/2% interest per month or the maximum legal rate, whichever is less, on any balance not paid within the stated terms.
- Orders. Omron will accept no order less than \$200 net billing. Governmental Approvals. Buyer shall be responsible for, and shall bear all 6 costs involved in, obtaining any government approvals required for the impor-tation or sale of the Products.
- Taxes. All taxes, duties and other governmental charges (other than general real property and income taxes), including any interest or penalties thereon, imposed directly or indirectly on Omron or required to be collected directly or 7. indirectly by Omron for the manufacture, production, sale, delivery, importa-tion, consumption or use of the Products sold hereunder (including customs duties and sales, excise, use, turnover and license taxes) shall be charged to and remitted by Buyer to Omron. <u>Financial.</u> If the financial position of Buyer at any time becomes unsatisfactory
- 8. <u>Einancial</u> If the financial position of Buyer at any time becomes unsatisfactory to Omron, Omron reserves the right to stop shipments or require satisfactory security or payment in advance. If Buyer fails to make payment or otherwise comply with these Terms or any related agreement, Omron may (without liabil-ity and in addition to other remedies) cancel any unshipped portion of Prod-ucts sold hereunder and stop any Products in transit until Buyer pays all amounts, including amounts payable hereunder, whether or not then due, which are owing to it by Buyer. Buyer shall in any event remain liable for all unpaid accounts unpaid accounts.
- <u>Cancellation</u>, <u>Etc.</u> Orders are not subject to rescheduling or cancellation unless Buyer indemnifies Omron against all related costs or expenses.
 <u>Force Majeure</u>. Omron shall not be liable for any delay or failure in delivery
- Force majeure. Other shall not be lable for any delay or lating in delivery resulting from causes beyond its control, including earthquakes, fires, floods, strikes or other labor disputes, shortage of labor or materials, accidents to machinery, acts of sabotage, riots, delay in or lack of transportation or the requirements of any government authority.
 Shipping: Delivery. Unless otherwise expressly agreed in writing by Omron: a. Shipments shall be by a carrier selected by Omron; Omron will not drop ship expert in "break down" situations.
- except in "break down" situations. b. Such carrier shall act as the agent of Buyer and delivery to such carrier shall
 - constitute delivery to Buyer; c. All sales and shipments of Products shall be FOB shipping point (unless oth-
- c. All sales and shipments of Products shall be FOB shipping point (unless otherwise stated in writing by Omron), at which point title and risk of loss shall pass from Omron to Buyer; provided that Omron shall retain a security interest in the Products until the full purchase price is paid;
 d. Delivery and shipping dates are estimates only; and
 e. Omron will package Products as it deems proper for protection against normal handling and extra charges apply to special conditions.
 12. <u>Claims</u>. Any claim by Buyer against Omron for shortage or damage to the Products occurring before delivery to the carrier must be presented in writing to Omron within 30 days of receipt of shipment and include the original transportation bill signed by the carrier received the Products
- portation bill signed by the carrier noting that the carrier received the Products from Omron in the condition claimed.
- <u>Warranties</u>. (a) <u>Exclusive Warranty</u>. Omron's exclusive warranty is that the Products will be free from defects in materials and workmanship for a period of twelve months from the date of sale by Omron (or such other period expressed 13 (b) <u>Limitations</u>. OMRON MAKES NO WARRANTY OR REPRESENTATION, EXPRESS OR IMPLIED, ABOUT NON-INFRINGEMENT, MERCHANTABIL-

Certain Precautions on Specifications and Use

- Suitability of Use. Omron Companies shall not be responsible for conformity 1. with any standards, codes or regulations which apply to the combination of the Product in the Buyer's application or use of the Product. At Buyer's request. Omron will provide application to use of the Froduct. At Buyer's application of use of the product applicable third party certification documents identifying ratings and limitations of use which apply to the Product. This information by itself is not sufficient for a complete determination of the suitability of the Prod-uct in combination with the end product, machine, system, or other application or use. Buyer shall be solely responsible for determining appropriateness of the particular Product with respect to Buyer's application, product or system. the particular Product with respect to Buyers application, product or system. Buyer shall take application responsibility in all cases but the following is a non-exhaustive list of applications for which particular attention must be given: (i) Outdoor use, uses involving potential chemical contamination or electrical interference, or conditions or uses not described in this document. (ii) Use in consumer products or any use in significant quantities. (iii) Energy control systems, combustion systems, railroad systems, aviation systems, medical equipment, amusement machines, vehicles, safety equip-ment and installicitors cubications of the consumer to construct the construction.

inent, and installations subject to separate industry or government regulations. (iv) Systems, machines and equipment that could present a risk to life or prop erty. Please know and observe all prohibitions of use applicable to this Prod-

NEVER USE THE PRODUCT FOR AN APPLICATION INVOLVING SERIOUS RISK TO LIFE OR PROPERTY OR IN LARGE QUANTITIES WITHOUT ENSURING THAT THE SYSTEM AS A WHOLE HAS BEEN DESIGNED TO

ITY OR FITNESS FOR A PARTICULAR PURPOSE OF THE PRODUCTS. BUYER ACKNOWLEDGES THAT IT ALONE HAS DETERMINED THAT THE PRODUCTS WILL SUITABLY MEET THE REQUIREMENTS OF THEIR INTENDED USE. Omron further disclaims all warranties and responsibility of any type for claims or expenses based on infringement by the Products or oth-erwise of any intellectual property right. (c) <u>Buyer Remedy</u>. Omron's sole obli-gation hereunder shall be, at Omron's election, to (i) replace (in the form originally shipped with Buyer responsible for labor charges for removal or replacement thereof) the non-complying Product, (ii) repair the non-complying Product, or (iii) repay or credit Buyer an amount equal to the purchase price of the non-complying Product; provided that in no event shall Omron be responsi-ble for warranty, repair, indemnity or any other claims or expenses regarding the Products unless Omron's analysis confirms that the Products were prop-erly handled, stored, installed and maintained and not subject to contamina-tion, abuse, misuse or inappropriate modification. Return of any Products by tion, abuse, misuse or inappropriate modification. Return of any Products by Buyer must be approved in writing by Omron before shipment. Omron Compa-nies shall not be liable for the suitability or unsuitability or the results from the use of Products in combination with any electrical or electronic components, circuits, system assemblies or any other materials or substances or environments. Any advice, recommendations or information given orally or in writing, are not to be construed as an amendment or addition to the above warranty. See http://www.omron247.com or contact your Omron representative for published information.

- Iished information.
 Limitation on Liability: Etc. OMRON COMPANIES SHALL NOT BE LIABLE FOR SPECIAL, INDIRECT, INCIDENTAL, OR CONSEQUENTIAL DAMAGES, LOSS OF PROFITS OR PRODUCTION OR COMMERCIAL LOSS IN ANY WAY CONNECTED WITH THE PRODUCTS, WHETHER SUCH CLAIM IS BASED IN CONTRACT, WARRANTY, NEGLIGENCE OR STRICT LIABILITY. Further, in no event shall liability of Omron Companies exceed the individual price of the Product on which liability is asserted. 14
- Indemnities. Buyer shall indemnify and hold harmless Omron Companies and their employees from and against all liabilities, losses, claims, costs and expenses (including attorney's fees and expenses) related to any claim, inves-tigation, litigation or proceeding (whether or not Omron is a party) which arises 15 or is alleged to arise from Buyer's acts or omissions under these Terms or in any way with respect to the Products. Without limiting the foregoing, Buyer (at its own expense) shall indemnify and hold harmless Omron and defend or set-tle any action brought against such Companies to the extent based on a claim that any Product made to Buyer specifications infringed intellectual property rights of another party.
- rights of another party. <u>Property: Confidentiality.</u> Any intellectual property in the Products is the exclu-sive property of Omron Companies and Buyer shall not attempt to duplicate it in any way without the written permission of Omron. Notwithstanding any charges to Buyer for engineering or tooling, all engineering and tooling shall remain the exclusive property of Omron. All information and materials supplied by Omron to Buyer relating to the Products are confidential and proprietary, and Buyer shall limit distribution thereof to its trusted employees and strictly provent disclosure to any third party. 16
- 17
- "forbidden" or other proscribed persons; and (ii) disclosure to non-citizens of regulated technology or information. <u>Miscellaneous</u>. (a) <u>Waiver</u>. No failure or delay by Omron in exercising any right and no course of dealing between Buyer and Omron shall operate as a waiver of rights by Omron. (b) <u>Assignment</u>. Buyer may not assign its rights hereunder without Omron's written consent. (c) <u>Law</u>. These Terms are governed by the law of the jurisdiction of the home office of the Omron company from which Buyer is purchasing the Products (without regard to conflict of law principles). (d) <u>Amendment</u>. These Terms constitute the entire agreement between Buyer and Omron relating to the Products, and no provision may be changed or waived unless in writing signed by the parties. (e) Severability. If any provi-18 or waived unless in writing signed by the parties. (e) <u>Severability</u>. If any provision hereof is rendered ineffective or invalid, such provision shall not invalidate any other provision. (f) Setoff, Buyer shall have no right to set off any amounts against the amount owing in respect of this invoice. (g) <u>Definitions</u>. As used herein, "<u>including</u>" means "including without limitation"; and "<u>Omron Compa-</u> nies" (or similar words) mean Omron Corporation and any direct or indirect subsidiary or affiliate thereof.

ADDRESS THE RISKS, AND THAT THE OMRON'S PRODUCT IS PROP-ERLY RATED AND INSTALLED FOR THE INTENDED USE WITHIN THE OVERALL EQUIPMENT OR SYSTEM.

- Programmable Products. Omron Companies shall not be responsible for the user's programming of a programmable Product, or any consequence thereof. <u>Performance Data</u>. Data presented in Omron Company websites, catalogs and other materials is provided as a guide for the user in determining suitabil-ity and does not constitute a warranty. It may represent the result of Omron's test conditions, and the user must correlate it to actual application require-2 3 ments. Actual performance is subject to the Omron's Warranty and Limitations of Liability.
- Change in Specifications. Product specifications and accessories may be 4 Change in specifications. Product specifications and accessions may be changed at any time based on improvements and other reasons. It is our prac-tice to change part numbers when published ratings or features are changed, or when significant construction changes are made. However, some specifica-tions of the Product may be changed without any notice. When in doubt, spe-cial part numbers may be assigned to fix or establish key specifications for your application. Please consult with your Omron's representative at any time to confirm actual creating of purphased Product to confirm actual specifications of purchased Product. Errors and Omissions. Information presented by Omron Companies has been
- 5 checked and is believed to be accurate; however, no responsibility is assumed for clerical, typographical or proofreading errors or omissions.



OMRON AUTOMATION AND SAFETY • THE AMERICAS HEADQUARTERS • Chicago, IL USA • 847.843.7900 • 800.556.6766 • www.omron247.com

OMRON CANADA, INC. • HEAD OFFICE Toronto, ON, Canada • 416.286.6465 • 866.986.6766 • www.omron247.com

OMRON ELECTRONICS DE MEXICO • HEAD OFFICE México DF • 52.55.59.01.43.00 • 01-800-226-6766 • mela@omron.com

OMRON ELECTRONICS DE MEXICO · SALES OFFICE Apodaca, N.L. · 52.81.11.56.99.20 · 01-800-226-6766 · mela@omron.com

OMRON ELETRÔNICA DO BRASIL LTDA • HEAD OFFICE São Paulo, SP, Brasil • 55.11.2101.6300 • www.omron.com.br OMRON ARGENTINA • SALES OFFICE Cono Sur • 54.11.4783.5300

OMRON CHILE • SALES OFFICE Santiago • 56.9.9917.3920

OTHER OMRON LATIN AMERICA SALES 54.11.4783.5300

OMRON EUROPE B.V. • Wegalaan 67-69, NL-2132 JD, Hoofddorp, The Netherlands. • +31 (0) 23 568 13 00 • www.industrial.omron.eu

Authorized Distributor:

Automation Control Systems

- Machine Automation Controllers (MAC)
 Programmable Controllers (PLC)
- Operator interfaces (HMI)
 Distributed I/O
 Software

Drives & Motion Controls

Servo & AC Drives
 Motion Controllers & Encoders

Temperature & Process Controllers

Single and Multi-loop Controllers

Sensors & Vision

- Proximity Sensors
 Photoelectric Sensors
 Fiber-Optic Sensors
- Amplified Photomicrosensors
 Measurement Sensors
- Ultrasonic Sensors
 Vision Sensors

Industrial Components

- RFID/Code Readers
 Relays
 Pushbuttons & Indicators
- Limit and Basic Switches
 Timers
 Counters
 Metering Devices
- Power Supplies

Safety

• Laser Scanners • Safety Mats • Edges and Bumpers • Programmable Safety Controllers • Light Curtains • Safety Relays • Safety Interlock Switches

E6C3-C_DS_E_7_1 01/14 Note: Specifications are subject to change. © 2015 Omron Electronics LLC

Mouser Electronics

Authorized Distributor

Click to View Pricing, Inventory, Delivery & Lifecycle Information:

Omron:

E6C3-CWZ3EH 1000P/R 1M E6C3-CWZ3EH 1000P/R 2M E6C3-CWZ3EH 100P/R 1M E6C3-CWZ3EH 100P/R 2M E6C3-CWZ3EH 1200P/R 1M E6C3-CWZ3EH 1200P/R 2M E6C3-CWZ3EH 1500P/R 1M E6C3-CWZ3EH 1500P/R 2M E6C3-CWZ3EH 1800P/R 1M E6C3-CWZ3EH 1800P/R 2M E6C3-CWZ3EH 2000P/R 1M E6C3-CWZ3EH 2000P/R 2M E6C3-CWZ3EH 200P/R 1M E6C3-CWZ3EH 200P/R 2M E6C3-CWZ3EH 2048P/R 1M E6C3-CWZ3EH 2048P/R E6C3-CWZ3EH 2500P/R 1M E6C3-CWZ3EH 2500P/R 2M E6C3-CWZ3EH 300P/R 1M E6C3-CWZ3EH 300P/R 2M E6C3-CWZ3EH 3600P/R 1M E6C3-CWZ3EH 3600P/R 2M E6C3-CWZ3EH 360P/R 1M E6C3-CWZ3EH 360P/R 2M 2M E6C3-CWZ3EH 500P/R 1M E6C3-CWZ3EH 500P/R 2M E6C3-CWZ3EH 600P/R 1M E6C3-CWZ3EH 600P/R 2M E6C3-CWZ3EH 720P/R 1M E6C3-CWZ3EH 720P/R 2M E6C3-CWZ3EH 800P/R 1M E6C3-CWZ3EH 800P/R 2M E6C3-CWZ3XH 1000P/R 1M E6C3-CWZ3XH 1000P/R 2M E6C3-CWZ3XH 100P/R 1M E6C3-CWZ3XH 100P/R 2M E6C3-CWZ3XH 1024P/R 1M E6C3-CWZ3XH 1024P/R 2M E6C3-CWZ3XH 1200P/R 1M E6C3-CWZ3XH 1200P/R 2M E6C3-CWZ3XH 1500P/R 1M E6C3-CWZ3XH 1500P/R 2M E6C3-CWZ3XH 1800P/R 1M E6C3-CWZ3XH 1800P/R 2M E6C3-CWZ3XH 2000P/R 1M E6C3-CWZ3XH 2000P/R 2M E6C3-CWZ3XH 200P/R 1M E6C3-CWZ3XH 200P/R E6C3-CWZ3XH 2048P/R 1M E6C3-CWZ3XH 2048P/R 2M E6C3-CWZ3XH 2500P/R 1M E6C3-CWZ3XH 2500P/R 2M E6C3-CWZ3XH 300P/R 1M E6C3-CWZ3XH 300P/R 2M E6C3-CWZ3XH 3600P/R 1M E6C3-CWZ3XH 3600P/R 2M E6C3-CWZ3XH 360P/R 1M E6C3-CWZ3XH 360P/R 2M E6C3-CWZ3XH 500P/R 1M E6C3-CWZ3XH 500P/R 2M 2M E6C3-CWZ3XH 600P/R 1M E6C3-CWZ3XH 600P/R 2M E6C3-CWZ3XH 720P/R 1M E6C3-CWZ3XH 720P/R 2M E6C3-CWZ3XH 800P/R 1M E6C3-CWZ3XH 800P/R 2M E6C3-CWZ5GH 1000P/R 1M E6C3-CWZ5GH 100P/R 1M E6C3-CWZ5GH 1500P/R 1M E6C3-CWZ5GH 1800P/R 1M E6C3-CWZ5GH 2000P/R 1M E6C3-CWZ5GH 200P/R 1M E6C3-CWZ5GH 2048P/R 1M E6C3-CWZ5GH 2500P/R 1M E6C3-CWZ5GH 300P/R 1M E6C3-CWZ5GH 3600P/R 1M E6C3-CWZ5GH 360P/R 1M E6C3-CWZ5GH 500P/R 1M E6C3-CWZ5GH 600P/R 1M E6C3-CWZ5GH 720P/R 1M E6C3-CWZ5GH 800P/R 1M E6C3-CWZ5GH 1000P/R 2M E6C3-CWZ5GH 100P/R 2M E6C3-CWZ5GH 1200P/R 2M E6C3-CWZ5GH 1500P/R 2M E6C3-CWZ5GH 1800P/R 2M E6C3-CWZ5GH 2000P/R 2M E6C3-CWZ5GH 200P/R E6C3-CWZ5GH 2048P/R 2M E6C3-CWZ5GH 2500P/R 2M E6C3-CWZ5GH 300P/R 2M E6C3-CWZ5GH 3600P/R 2M 2M E6C3-CWZ5GH 360P/R 2M E6C3-CWZ5GH 500P/R 2M E6C3-CWZ5GH 600P/R 2M E6C3-CWZ5GH 720P/R 2M E6C3-CWZ5GH 800P/R 2M