

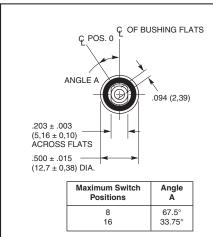


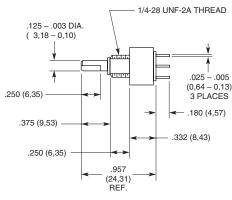
SERIES 26 Binary and Gray Code

AVAILABLE CODES

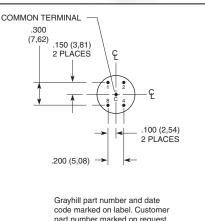
- Hexadecimal
- Octal
- BCD (Adjusted)
- Quadrative
- Custom (4-Bit, 16 position maximum)
- RoHS Compliant

DIMENSIONS In inches (and millimeters)





Unless specified otherwise, all tolerances are ± .015 (0.38)



part number marked on request.

SPECIFICATIONS

Electrical Ratings

Rated: 25,000 cycles with logic compatible

loads. Make and break 200 mA.

Contact Resistance: 500 milliohms maximum (less than 100 milliohms initially)

Insulation Resistance: 1000 megohms minimum (10,000 megohms initially) Dielectric Strength: 250 Vac minimum

Materials and Finishes

Panel Seal: Silicone Rubber Shaft Seal: Fluorosilicone

Mounting Nut (mounting hardware-one per switch): Brass, tin/zinc-plated Internal Tooth Lockwasher (mounting

hardware-one per switch): Steel,

tin/zinc-plated

Detent Balls: Carbon steel, nickel-plated Detent Spring: Pretinned music wire

Detent Rotor: Thermoplastic

Shaft, Stop Arm and Stop Pins: Stainless

steel

Bushing: Zamak II tin/zinc alloy, zinc-

plated

Switch Base: Diallyl phthalate

Printed Circuit Board: NEMA Grade FR-4. Terminals: Brass, gold-plated over nickel

Contacts: Copper alloy, gold-plated over

nickel plate

Additional Characteristics

Rotational Torque: 4 to 8 oz-in on a new

switch.

Vibration Resistance: 10 to 55 Hz at 0.060" double amplitude; no damage and no contact openings per MIL-STD-202,

Method 201A

Shock Resistance: Passes medium requirement MIL-S-3785 (MIL-STD-202, Method 213)

Stop Strength: 5 in-lbs minimum

Terminals: All switches are provided with all 5 terminals, regardless of the number of

active positions. Relative Humidity: 90-95% at 40°C for 240 hours (MIL-STD-202 Method 103, Test

Condition A)

OPTIONS

Adjustable Stop Switches

The switch may have continuous rotation, or be adjusted to limit the rotation. The panel seal ring can be removed to expose the stop pin holes on the front of the switch. Two stop pins and panel seal o-ring are supplied with the switch. One or both may be used to limit the rotation as desired.

Shaft and Panel Seal

All switches are provided with a shaft and panel seal.

ORDERING INFORMATION

BCD Output-Adjustable Stop

Number of Positions	Part Number				
8 Positions 16 Positions	26ASD45-01-1-AJS 26ASD22-01-1-AJS				

Available from your local Grayhill Distributor. For prices and discounts, contact a local Sales Office, an authorized local Distributor or Grayhill.

CODE AND TRUTH TABLE

itch	Switch Position Code Position		BCD Output*				Gray Output*			
Swi	Coc	1	2	4	8	1	2	4	8	
1	0									
2	1	•				•				
3	2		•			•	•			
4	3	•	•				•			
5	4			•			•	•		
6	5	•		•		•	•	•		
7	6		•	•		•		•		
8	7	•	•	•				•		
9	8				•			•	•	
10	9	•			•	•		•	•	
11	10		•		•	•	•	•	•	
12	11	•	•		•		•	•	•	
13	12			•	•		•		•	
14	13	•		•	•	•	•		•	
15	14		•	•	•	•			•	
16	15	•	•	•	•				•	

*Dot indicates terminal tied to common.

Gray Code Output-Adjustable Stop

, ,					
Number of	Part				
Positions	Number				
16 Positions	26GSD22-01-1-AJS				
8 Positions	26GSD45-01-1-AJS				

Custom switches with options such as 1/4" shaft diameter, longer shaft or terminals available by contacting Grayhill sales. Custom encoders with options such as: custom code output, 1/4" shaft diameter, and longer shaft and terminal lengths are avalable by contacting the Grayhill sales office.

Mouser Electronics

Authorized Distributor

Click to View Pricing, Inventory, Delivery & Lifecycle Information:

Grayhill:

26GSD45-01-1-AJS