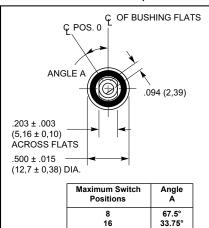
Grayhill

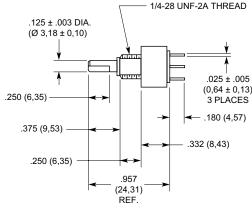
SERIES 26 Binary and Gray Code

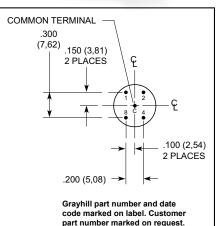
AVAILABLE CODES

- Hexadecimal
- Octal
- BCD (Adjusted)
- Quadrative
- Custom (4-Bit, 16 position maximum)
- RoHS Compliant

DIMENSIONS in inches (and millimeters)







Unless specified otherwise, all tolerances are ± .015 (0.38)

SPECIFICATIONS

Electrical Ratings

Rated: 25,000 cycles with logic compatible loads. Make and break 200 mA.

Contact Resistance: 500 milliohms maximum

(less than 100 milliohms initially) Insulation Resistance: 1000 megohms minimum (10,000 megohms initially) Dielectric Strength: 250 Vac minimum

Materials and Finishes

Panel Seal: Silicone Rubber Shaft Seal: Fluorosilicone

Mounting Nut (mounting hardware-one per switch): Brass, tin/zinc-plated Internal Tooth Lockwasher (mounting hardware-one per switch): Steel,

tin/zinc-plated

Detent Balls: Carbon steel, nickel-plated **Detent Spring:** Pretinned music wire

Detent Rotor: Thermoplastic

Shaft, Stop Arm and Stop Pins: Stainless steel Bushing: Zamak II tin/zinc alloy, zinc-plated

Switch Base: Diallyl phthalate

Printed Circuit Board: NEMA Grade FR-4. Terminals: Brass, gold-plated over nickel plate Contacts: Copper alloy, gold-plated over nickel plate

Additional Characteristics

Rotational Torque: 4 to 8 oz-in on a new switch

Vibration Resistance: 10 to 55 Hz at 0.060" double amplitude; no damage and no contact openings per MIL-STD-202,

Method 201A

Shock Resistance: Passes medium requirement MIL-S-3785 (MIL-STD-202, Method 213)

Stop Strength: 5 in-lbs minimum

Terminals: All switches are provided with all 5 terminals, regardless of the number of active positions.

Relative Humidity: 90-95% at 40°C for 240 hours (MIL-STD-202 Method 103, Test Condition A)

OPTIONS

Adjustable Stop Switches

The switch may have continuous rotation, or be adjusted to limit the rotation. The panel seal ring can be removed to expose the stop pin holes on the front of the switch. Two stop pins and panel seal o-ring are supplied with the switch. One or both may be used to limit the rotation as desired.

Shaft and Panel Seal

All switches are provided with a shaft and panel seal.

ORDERING INFORMATION

BCD Output-Adjustable Stop

Number of	Part
Positions	Number
8 Positions	26ASD45-01-1-AJS
16 Positions	26ASD22-01-1-AJS

Available from your local Grayhill Distributor. For prices and discounts, contact a local Sales Office, an authorized local Distributor or Grayhill.

CODE AND TRUTH TABLE

Switch Position	Code Position	BCD Output*			Gray Output*				
Swi	Coc	1	2	4	8	1	2	4	8
1	0								
2	1	•				•			
3	2		•			•	•		
4	3	•	•				•		
5	4			•			•	•	
6	5	•		•		•	•	•	
7	6		•	•		•		•	
8	7	•	•	•				•	
9	8				•			•	•
10	9	•			•	•		•	•
11	10		•		•	•	•	•	•
12	11	•	•		•		•	•	•
13	12			•	•		•		
14	13	•		•	•	•	•		•
15	14		•	•	•	•			•
16	15	•	•	•	•				•

*Dot indicates terminal tied to common.

Gray Code Output-Adjustable Stop

Number of Positions	Part Number
16 Positions	26GSD22-01-1-AJS
8 Positions	26GSD45-01-1-AJS

Custom encoders with options such as: custom code output, 1/4" shaft diameter, fixed stops and longer shaft and terminal lengths are avalable by contacting the Grayhill sales office.

Mouser Electronics

Authorized Distributor

Click to View Pricing, Inventory, Delivery & Lifecycle Information:

Grayhill:

<u>26ASD22-01-1-AJS</u> <u>26ASD45-01-1-AJS</u>